

Valves, Accessories & Connections Guide

Passy Muir Valves

All Passy Muir® Valves

- Have the patented closed position "no leak" design
- Are designed to fit the universal 15mm hub of disposable tracheostomy tubes including neonatal and pediatric tubes
- Can be used interchangeably by tracheostomized and ventilator dependent patients with the exception of the PMV® 2020



PMV® 007 (Aqua Color®) Designed for ventilator application with disposable tubing





PMV® 2000 (clear)

Low profile design with lower resistance, recommended for outpatient use



PMV® 005 (white) David's Original Design

Passy Muir Valve Accessories

Passy Muir® Valve Oxygen Adapter PMA® 2000

The PMA® 2000 Oxygen Adapter snaps onto the PMV® 2000 and PMV® 2001 and allows for easy delivery of low flow supplemental oxygen and humidity.



(Purple Color®)
PMA® 2000

PMV® Secure-It®

The Secure-It® strap is designed for use with the lower resistance 2000 series valves and attaches the valve to the trach tie to prevent loss.



Passy Muir Valves for Metal Tubes

PMV® 2020 (clear)

The PMV® 2020 (clear) with the PMA® 2020-S adapter are for use with metal Jackson Improved Tracheostomy Tubes (Sizes 4, 5, and 6).

PMV® 2020 (clear)

PMA® 2020-S



The Jackson Improved Tracheostomy Tube with Permanent 15mm Adapter can accommodate all Passy Muir® Valves except the PMV® 2020.



Passy Muir Adapters

Ventilator Adapters

PMV® AD1522 Adapter

Part # PMV-AD1522 15mm x 22mm Adapter



PMV® AD22 Adapter Part # PMV-AD22 22mm Silicone Adapter



These adapters provide a secure connection between the Passy Muir Valve and ventilator tubing, closed suction systems, or other adapters.

Adapters for Duckbill Style Tracheostomy Tubes*

DB15[™] Adapter*
Part # PM-DB15
15mm Adapter



DigiSil™ Adapter*
Part # PM-OCLN
15 mm Silicone
Adapter

Includes Secure-It®



Passy Muir Filters & HMEs

Airway Protection Filter*

Part # PM-APF15 Tracheostomy Viral & Bacterial Airway Protection Filter



Heat Moisture Exchanger* Part # PM-HME

Part # PM-HME Heat Moisture Exchanger

* Not a Passy Muir Valve



To order, or for more information about any of our products, call 800.634.5397 or visit www.passymuir.com



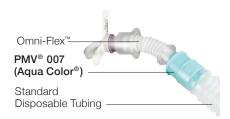
Valves, Accessories & Connections Guide

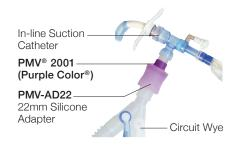
Ventilator Connections





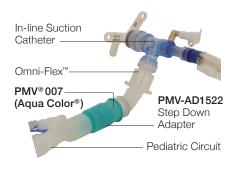


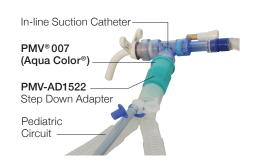


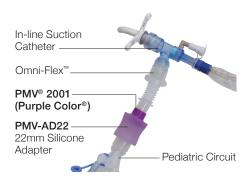




Pediatric Ventilator Connections








Care & Cleaning of the PMV®

Daily Cleaning Procedures

- 1. Swish valve in pure soap and warm water.
- **2.** Rinse valve thoroughly in warm running water.
- **3.** Allow valve to air dry thoroughly before placing it in storage container.
- DO NOT use hot water, peroxide, bleach, vinegar, alcohol, brushes, or cotton swabs to clean valve.







Education & Clinical Support



Speech and Respiratory Clinical Specialists are available to answer your questions

1.800.634.5397



Email your questions

info@passymuir.com

Educational Presentations







- Society Meetings
- Seminars
- Colleges and Universities
- Live Special Events Webinars
- Self-Study Webinars
- Free CEU Courses
- Free Clinical Resources

www.passymuir.com





To order, or for more information about any of our products, call 800.634.5397 or visit www.passymuir.com